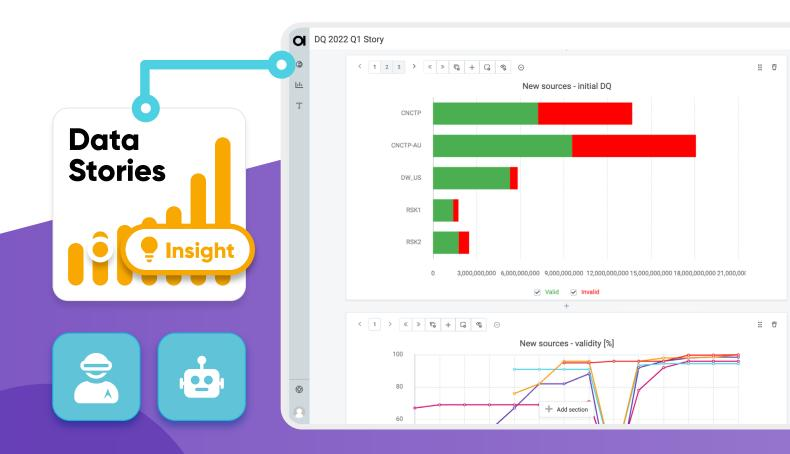
#### ataccama ONE

# Tell your il Data Stories

Don't just present facts. Tell stories with data. Connect the dots for your audience.





## Engage your audience. Tell a story with context.

Data Stories is a rapid data visualization tool designed to create, present, and share data-driven narratives using dynamic reports, animations and tooltips.



### Foster a culture of communication

Give everyone a means to share insights within their team or company-wide.



## Explain your reports

Turn static reports into engaging data stories and explain them to your audience.



## Take knowledge retention to a new level

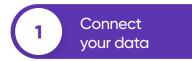
Create easy-to-consume reports that stay up-to-date and effortlessly onboard new employees.

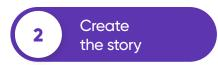
"Getting insights is like a Facebook post within the organization. If we give users an option to publish stories, it opens up a discussion."

Product Architect, Data Quality Platform at a Multinational Brewing Company

#### How it works.

Data Stories lets you intuitively create a data-driven narrative or simple reporting and share it with others.







Get data from Ataccama ONE, upload a flat file, provide a URL to a live data set, or connect to Google Drive. Use a library of **30+** visualizations to get your message across. Explain your reports yourself or use our Al and connect the dots for your audience.

Create a public or private URL or embed your story within your application.

#### More than data visualization.



## Interactive stories for viewers

When you share your story, users can cross-filter data, switch views, and drill down to details.



#### Custom or Algenerated explainers

Add comments and explainers to your stories or let Al do it for you.



## All the charts you know and more

Choose from dozens of familiar chart types and widgets.



## Super-easy sharing

Publish your story or embed it within your application.



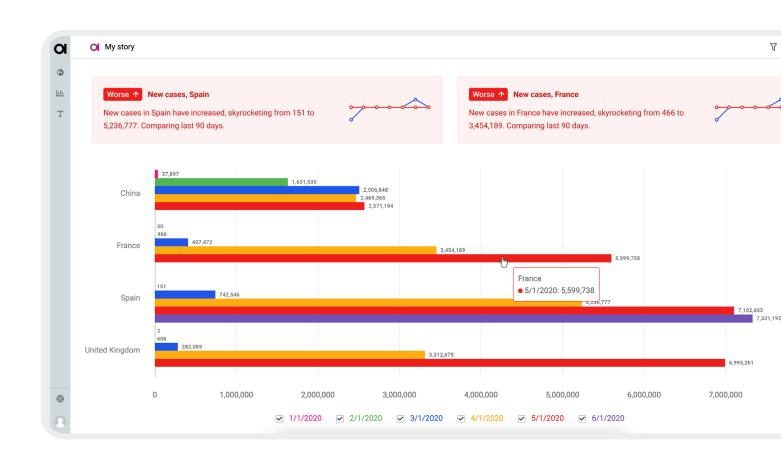
## Automated data updates

Save time on updates when the source data changes.



## Custom API connectivity

Connect any data source with our flexible API.



#### Works with the rest of Ataccama ONE.



#### Data Quality Management

Present the progress of your data quality initiative to stakeholders.



Connect to your data sources and create custom reports.



#### Master Data Management

Monitor your master data from all angles and create a report that's always up to date.

# Give Data Stories a try! It's free.

datastories.ataccama.com

10 public stories • 10 datasets • 10 million data rows

